

Job:	Ву:	L
Location:	Date:	L
Qty:	Company:	L
Model/Size:	City & State:	5/18
Capacity:		
Represented By:	Voltage/Phase:	HE
Sales Representative:	Drawing #:	

Pit dimensional tolerances are $\pm 1/8$ " in depth, width and squareness, $-\frac{1}{4}$ " +0 in length. DLM/Systems, LLC assume no liability for deviations beyond this tolerance.

Dimensions below are for all DM and LMD Series Mechanical, DH and LHD Series Hydraulic, and the DA Series Air Powered, pit type levelers, all capacities, except 60K industry rated capacity levelers and higher - Dim. "C" 23 1/2 Dim. "D" 24"

	Contractors Bill Of Material				Nominal Pit Dimensions						
	Curb	Angles ¼" x 3	" x 3"	Bumper Plates	Dim. "A"	Dim. "B"	Dim. "C"	Dim. "D" Depth			
Leveler Size	Front (Qty 1)	Rear (Qty 1)	Side (Qty 2)	1⁄4" Thick (Qty 2)	Length	Width	Depth (rear)	(front)			
6' x 6'	74"	80"	60"	3" x 12" x 14"	63"	74"	19½"	20"			
6.5' x 6'	80"	86"	60"	3" x 12" x 14"	63"	80"	19½"	20"			
7' x 6'	85"	91"	60"	3" x 12" x 14"	63"	85"	19½"	20"			
6' x 8'	74"	80"	84"	3" x 12" x 14"	87"	74"	19½"	20"			
6.5' x 8'	80"	86"	84"	3" x 12" x 14"	87"	80"	19½"	20"			
7' x 8'	85"	91"	84"	3" x 12" x 14"	87"	85"	19½"	20"			
6' x 10'	74"	80"	108"	3" x 12" x 14"	111"	74"	231⁄2"	24"			
6.5' x 10'	80"	86"	108"	3" x 12" x 14"	111"	80"	231⁄2"	24"			
7' x 10'	85"	91"	108"	3" x 12" x 14"	111"	85"	231⁄2"	24"			
6' x 12'	74"	80"	132"	3" x 12" x 14"	135"	74"	231⁄2"	24"			
6.5' x 12'	80"	86"	132"	3" x 12" x 14"	135"	80"	231⁄2"	24"			
7' x 12'	85"	91"	132"	3" x 12" x 14"	135"	85"	231⁄2"	24"			

Optional Bumper Plates - in lieu of above

□ 11" wide x 20" high (Qty 2)

□ 11" wide x 24" high (Qty 2)

Other Bumper Embed

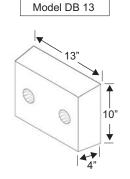
(Qty 2)

Model B412-14F

Pit Projection Guide for Decline Slope Driveways

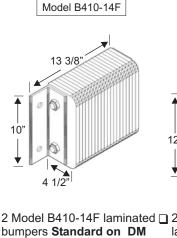
Of Grade = Drive	Rise of Driveway	% of Driveway Grade	0%	1%	2%	3%	4%	5%	6%	7%	8%	9%	10%
	Driveway Length	Pit Projection *Excludes Bumper Projection	0"	3"	4"	5"	6"	7"	8"	9"	10"	11"	12"

Bumper Layout

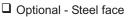


Bumper Consideration

2 Model DB 13 Molded bumpers Standard on LMD (mechanical) and LHD (hydraulic) Series Levelers

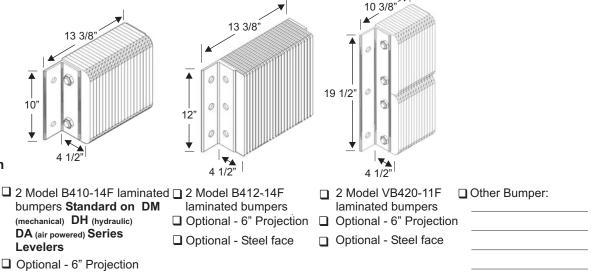


DA (air powered) Series Levelers



NOTE: Projection of pit may require modifications to seals and shelters. Coordinate with supplier if required.

Model VB420-11F



A continuing Product improvement process is in effect at Systems, LLC. We reserve the right to make product changes without prior notice.

DLM • Division of Systems, LLC • W194 N11481 McCormick Dr. • Germantown, WI 53022 800.643.5424 • fax: 262.255.4199 • www.LoadingDockSystems.com